

MODULASPOTDY - (15°)





Goniophotometers Diagram

Flux out:68.58 lm



Note: The Curves indicate the illuminated area and the average illumination when the luminaire is at different distance.


MODULASPOTFC - (15°)





Goniophotometers Diagram

Flux out:111.8 lm



Note: The Curves indicate the illuminated area and the average illumination when the luminaire is at different distance.